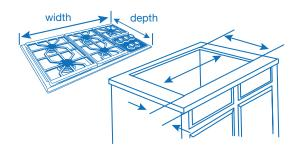
## SEALS Cooktop: Measurement Cheat Sheet


Use this as a guide to make sure the appliance you want fits in the space you have available.

Measure the narrowest doorway or hallway from outside the home to the location where the appliance will be installed.

Width of narrowest doorway in inches:

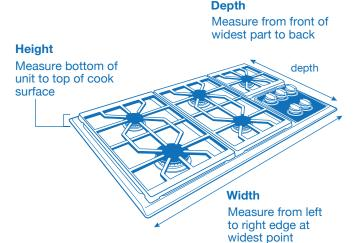
- Appliance depth OR width must be smaller than the width above.
- Most home doors can be removed if necessary.
- Measure the opening where the appliance will go.





inches

- Q Verify the appliances you're considering to fit within the measurements you took in step 2.
  - Cooktops fit into cabinet cut-outs and are flush to cabinet front.



model	width	depth	height
	model	model width	model width depth

sears.com has the measurements you need for new products